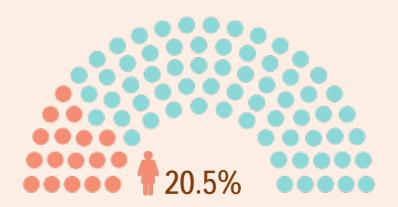


## **WOMEN IN REPUBLIKA SRPSKA**

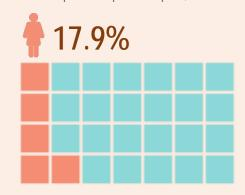
#### MEMBERS OF PARLIAMENT IN THE NATIONAL ASSEMBLY

Share of women in the total number of members of parliament in the National Assembly of Republika Srpska, end of 2018<sup>1)</sup>



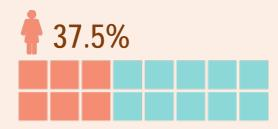
### **DELEGATES** IN THE COUNCIL OF PEOPLES

Share of women in the total number of delegates in the Council of Peoples of Republika Srpska, end of 2018<sup>3)</sup>




### **MINISTERS** IN THE GOVERNMENT

Share of women in the total number of ministers in the Government of Republika Srpska, end of 20194)



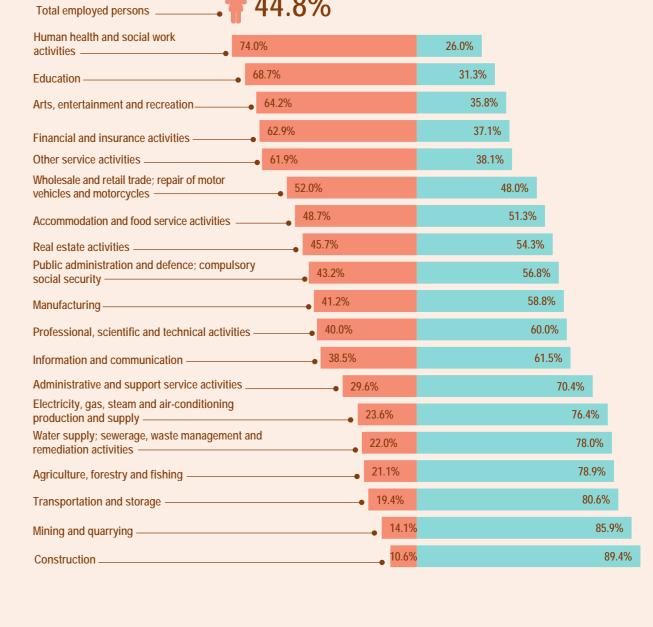
### **DIRECTORS OF BUSINESS ENTITIES ESTABLISHED DURING THE YEAR**

Share of women in the total number of directors – managers of business entities established during 2018<sup>5)</sup>



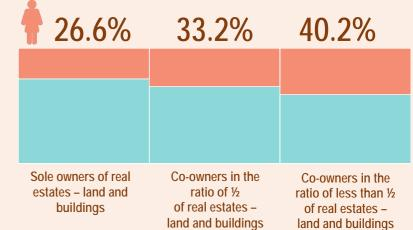
# **OWNERS AND CO-OWNERS** OF REAL ESTATES

Share of women in the total number of owners and co-owners of real estates, end of 20186



EMPLOYED WOMEN, BY SECTIONS OF ACTIVITY

Share of women in the total number of employed persons amd by sections of activity classification, 2018<sup>2)</sup>



land and buildings

LEGEND: women men